SCHEME · C

ũ)

MAHARASHTRA STATE BOARD OF TECHNICAL EDUCATION, MUMBAI

TEACHING AND EXAMINATION SCHEME FOR POST S.S.C. DIPLOMA COURSES

COURSE NAME: CIVIL ENGINEERING GROUP

COURSE CODE: CE/CS/CR/CV

DURATION OF COURSE: 6 SEMESTERS for CE/CS/CR (8 SEMESTERS for CV) WITH EFFECT FROM 2012-13

SEMESTER: FOURTH DURATION: 16 WEEKS

PATTERN: FULL TIME - SEMESTER

PAI	TERN: FULL TIME - SEMESTE	K								3	CHEN	IE: G				
a=					ACHI	NG	EXAMINATION SCHEME								- CTT	
SR. NO	SUBJECT TITLE	Abbrevi ation	SUB CODE	S	CHEM	E	PAPER	TH	(1)	PR	(4)	OR	(8)	TW	(9)	SW (17400)
110		ution	CODE	TH	TU	PR	HRS.	Max	Min	Max	Min	Max	Min	Max	Min	(17400)
1	Environmental Studies \$	EST	17401	01		02	01	50#*	20	-		-		25@	10	
2	Transportation Engineering	TEN	17418	03			03	100	40							
3	Advanced Surveying	ASU	17419	03		04	03	100	40	50#	20			50@	20	
4	Geo Technical Engineering	GTE	17420	03		02	03	100	40	-				25@	10	50
5	Hydraulics	HYD	17421	03		02	03	100	40	25#	10			25@	10	30
6	Theory of Structures	TOS	17422	03	01		04	100	40			-		-		
7	Computer Aided Drawing	CAD	17036			04		1		25#	10	1		25@	10	
8	Professional Practices-II	PPT	17037			03								50@	20	
			Total	16	01	17		550		100				200		50
**	Industrial Training (Optional)		Exa	minat	ion in	5 th S	emester I	Professi	onal P	ractice	s-III					

Student Contact Hours Per Week: 34 Hrs.

THEORY AND PRACTICAL PERIODS OF 60 MINUTES EACH.

Total Marks: 900

@ - Internal Assessment, # - External Assessment, Do Theory Examination, \$ - Common to all branches, #* - Online Theory Examination.

Note: In plant training of 04 weeks after IV^{th} semester & before V^{th} semester. Optional for the students & to be assesses in the V^{th} semester in PPT.

Abbreviations: TH-Theory, TU-Tutorial, PR-Practical, OR-Oral, TW-Term Work, SW-Sessional Work.

** Industrial Training (Optional) - Student can undergo Industrial Training of four weeks after fourth semester examination during summer vacation.

 $Assessment \ will \ be \ done \ in \ Fifth \ semester \ under \ Professional \ Practices-III. \ They \ will \ be \ exempted \ from \ activities \ of \ Professional \ Practices-III \ of \ 5^{th} \ Semester.$

- > Conduct two class tests each of 25 marks for each theory subject. Sum of the total test marks of all subjects is to be converted out of 50 marks as sessional work (SW).
- > Progressive evaluation is to be done by subject teacher as per the prevailing curriculum implementation and assessment norms.
- > Code number for TH, PR, OR and TW are to be given as suffix 1, 4, 8, 9 respectively to the subject code.

Course Name: All Branches of Diploma in Engineering & Technology

Course Code: AE/CE/CM/CO/CR/CS/CW/DE/EE/EP/IF/EJ/EN/ET/EV/EX/IC/IE/IS/

ME/MU/PG/PT/PS/CD/CV/ED/EI/FE/IU/MH/MI/DC/TC/TX/FG/AU

Semester: Fourth

Subject Title: Environmental Studies

Subject Code: 17401

Teaching and Examination Scheme:

Teaching Scheme			Examination Scheme						
TH	TU	PR	PAPER HRS	TH	PR	OR	TW	TOTAL	
01		02	01	50#*	1	-1	25 @	75	

**** Online Theory Examination**

NOTE:

- > Two tests each of 25 marks to be conducted as per the schedule given by MSBTE.
- > Total of tests marks for all theory subjects are to be converted out of 50 and to be entered in mark sheet under the head Sessional Work (SW).

Rationale:

Environment essentially comprises of our living ambience, which gives us the zest and verve in all our activities. The turn of the twentieth century saw the gradual onset of its degradation by our callous deeds without any concern for the well being of our surrounding we are today facing a grave environmental crisis. The unceasing industrial growth and economic development of the last 300 years or so have resulted in huge ecological problems such as overexploitation of natural resources, degraded land, disappearing forests, endangered species, dangerous toxins, global warming etc.

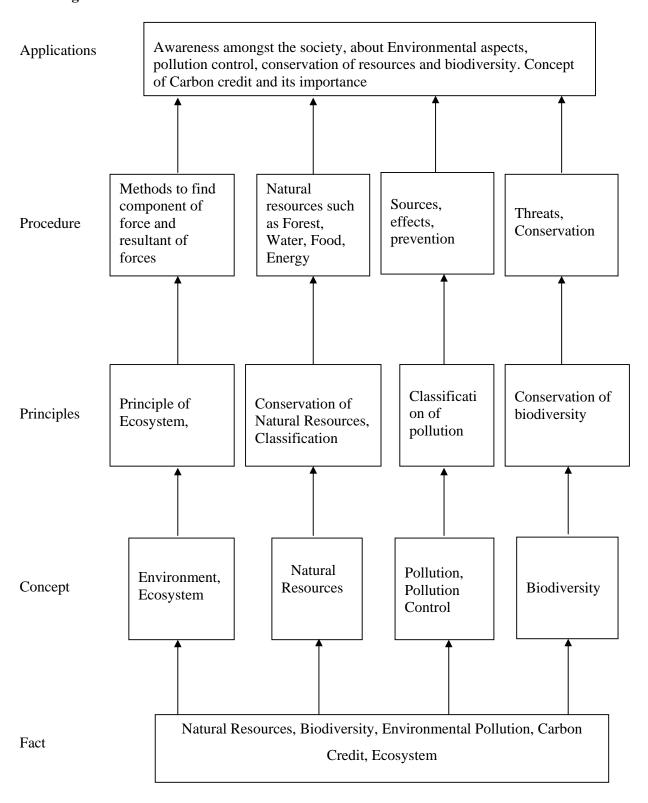
It is therefore necessary to study environmental issues to realize how human activities affect the environment and what could be possible remedies or precautions which need to be taken to protect the environment.

The curriculum covers the aspects about environment such as Environment and Ecology, Environmental impacts on human activities, Water resources and water quality, Mineral resources and mining, Forests, etc.

General Objectives: The student will be able to,

- 1. Understand importance of environment
- 2. Know key issues about environment
- 3. Understands the reasons for environment degradation
- 4. Know aspects about improvement methods
- 5. Know initiatives taken by the world bodies to restrict and reduce degradation

Learning Structure:



Theory:

Topic and Contents	Hours	Marks
Topic 1: Nature of Environmental Studies	110415	1,141119
 Specific Objectives: Define the terms related to Environmental Studies State importance of awareness about environment in general public Contents: Definition, Scope and Importance of the environmental studies Importance of the studies irrespective of course Need for creating public awareness about environmental issues 	01	04
Topic 2: Natural Resources and Associated Problems Specific Objectives: Define natural resources and identify problems associated with them Identify uses and their overexploitation Identify alternate resources and their importance for environment Contents: 2.1 Renewable and Non renewable resources Definition Associated problems 2.2 Forest Resources General description of forest resources Functions and benefits of forest resources Effects on environment due to deforestation, Timber extraction, Building of dams, waterways etc. 2.3 Water Resources Hydrosphere: Different sources of water Use and overexploitation of surface and ground water Effect of floods, draught, dams etc. on water resources and community 2.4 Mineral Resources: Categories of mineral resources Basics of mining activities Mine safety Effect of mining on environment 2.5 Food Resources: Food for all Effects of modern agriculture World food problem	04	10
Topic 3. Ecosystems	01	04
Topic 4. Biodiversity and Its Conservation Definition of Biodiversity Levels of biodiversity 	02	06

Value of biodiversity		
Threats to biodiversity		
Conservation of biodiversity		
Topic 5. Environmental Pollution		
Definition		
Air pollution: Definition, Classification, sources, effects,		
prevention	03	00
Water Pollution: Definition, Classification, sources, effects,	03	08
prevention		
Soil Pollution: Definition, sources, effects, prevention		
 Noise Pollution: Definition, sources, effects, prevention 		
Topic 6. Social Issues and Environment		
Concept of development, sustainable development		
Water conservation, Watershed management, Rain water	03	
harvesting: Definition, Methods and Benefits		10
Climate Change, Global warming, Acid rain, Ozone Layer		10
Depletion, Nuclear Accidents and Holocaust: Basic concepts		
and their effect on climate		
Concept of Carbon Credits and its advantages		
Topic 7. Environmental Protection		
Brief description of the following acts and their provisions:		
Environmental Protection Act		
Air (Prevention and Control of Pollution) Act		
Water (Prevention and Control of Pollution) Act	02	08
Wildlife Protection Act	02	00
Forest Conservation Act		
Population Growth: Aspects, importance and effect on environment		
Human Health and Human Rights		
Total	16	50

Practical:

Skills to be developed:

Intellectual Skills:

- 1. Collection of information, data
- 2. Analysis of data
- 3. Report writing

Motor Skills:

- 1. Presentation Skills
- 2. Use of multi media

List of Projects:

Note: Any one project of the following:

- 1. Visit to a local area to document environmental assets such as river / forest / grassland / hill / mountain
- 2. Visit to a local polluted site: Urban/Rural/Industrial/Agricultural
- 3. Study of common plants, insects, birds

4. Study of simple ecosystems of ponds, river, hill slopes etc

Prepare a project report on the findings of the visit illustrating environment related facts, analysis and conclusion. Also suggest remedies to improve environment.

Learning Resources: Books:

Sr. No.	Author	Title	Publisher
01	Anindita Basak	Environmental Studies	Pearson Education
02	R. Rajgopalan	Environmental Studies from Crises to Cure	Oxford University Press
03	Dr. R. J. Ranjit Daniels, Dr. Jagdish Krishnaswamy	Environmental Studies	Wiley India

Course Name: Civil Engineering Group

Course Code: CE/CS/CR/CV

Semester: Fourth

Subject Title: Transportation Engineering

Subject Code: 17418

Teaching and Examination Scheme:

Teaching Scheme		Examination Scheme						
TH	TU	PR	PAPER HRS	TH	PR	OR	TW	TOTAL
03			03	100				100

NOTE:

- > Two tests each of 25 marks to be conducted as per the schedule given by MSBTE.
- > Total of tests marks for all theory subjects are to be converted out of 50 and to be entered in mark sheet under the head Sessional Work (SW).

Rationale:

This subject caters to the need of technician engaged in the investigation, planning, construction and maintenance of railway, bridges, tunnels, airways and waterways. In Practical field, each component of transportation is a specialized branch of engineering.

This subject aims at basic knowledge about railway, bridges, tunnels, airport engineering and docks and harbour engineering in respect of their various types, materials used, functions of component parts, methods of construction, planning principles, aspects of supervision and maintenance.

Topic of railway engineering will be useful to understand the components of permanent way with their function, different types of rails and rail gauges. The topic of track geometry and yards will be useful to plan for station and yard layout. The topic on maintenance will be useful in the supervision of railway track.

Content on bridge engineering will be useful to understand different types and components of bridges with their functions. The content in topic site investigation will be useful while taking decision about site selection for a bridge.

Topic on tunnel engineering will be useful to understand different cross-sections of tunnel and methods of tunnellining. Contents on investigation will be useful for transferring the centre line of tunnel during construction.

Topic on Airport engineering and Docks and harbour engineering will be useful to understand different terms and used in these fields.

Thus all modes of transportation are useful in the development of a nation and improving over all standards in Agricultural, medical, industrial, educational and social fields.

General Objectives:

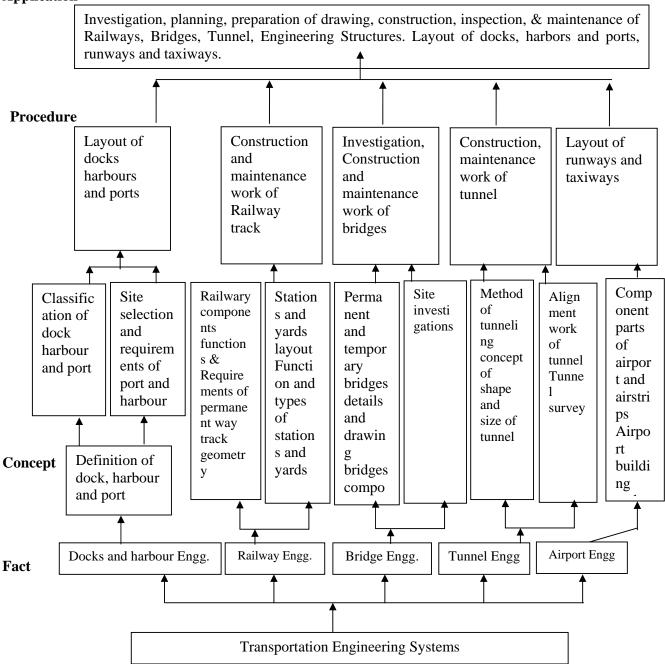
Student will be able to-

- 1. Know component parts of railway, bridges, tunnels, airport and dock and harbour engineering
- 2. Understand methods of survey and investigation of alignment of railway, bridges and tunnels.

3. Organize, supervise and coordinate the construction activities related to railway, bridges and tunnels

Learning Structure:

Application



8

Theory:

Topic and Contents	Hours	Marks
Topic 1. Overview of Transportation Engineering		
Specific objectives:		
> List various modes of transportation system with their merits and		
demerits		
State importance of cross drainage works		
	02	04
Contents:	02	04
 Role of transportation in the development of nation 		
 Modes of transportation system - roads, railway, airways, 		
waterways, Importance of each mode, comparison and their relative		
merits and demerits.		
 Necessity of Cross drainage works for railways. 		
Topic 2. Railway Engineering		
Smacific abioatives.		
Specific objectives: List zones of Indian Railway and rail gauges.		
• • •		
➤ State component parts of permanent way with their functions types, merits and demerits.		
Calculate the superelevation and cant deficiency.		
 Draw different track junctions and station yards Contents: 		
2.1 Alignment and Gauges and Permanent ways		
Classification of Indian Railways, zones of Indian Railway. Alignment Factors governing will alignment.		
Alignment- Factors governing rail alignment.		
Rail Gauges – types, factors affecting selection of gauge. Rail track cross sections – standard cross section of BG and M.G Single and		
double line in cutting and embankment.		
double line in cutting and embankment.		
Permanent ways		
Ideal requirement, component parts.		
Rails - function and its types. Rail Joints - requirements, types, Creep	18	32
of rail, causes and prevention of creep. Sleepers - functions and		
Requirement, types - wooden, metal, concrete sleepers and their		
suitability, sleeper density Ballast - function and different types with		
their properties, relative merits and demerits. Rail fixtures and		
fastenings – fish plate, bearing plates, spikes, bolts, keys, anchors and		
anti creepers.		
2.2 Railway Track Geometrics and Branching of Tracks14		
Coning of wheels, tilting of rails, Gradient and its types, Super		
elevation limits of Super elevation on curves, cant deficiency negative cant, grade compensation on curves		
Branching of Tracks Definition of point and areasing a simple onlit switch turnout.		
Definition of point and crossing, a simple split switch turnout		
consisting of points and crossing lines. Sketch showing different		
components, their functions and working. Line sketches of track		
junctions-crossovers, scissor cross over, diamond crossing, triangle.		
Inspection of points and crossings.		
2.3 Station and Yards and Track Maintenance06		

Site selection for railway stations, Requirements of railway station, Types of stations (way side, crossing, junction and terminal) Station yards, types of station yard, Passenger yards,good yard Locomotive yard – its requirements, water column, Marshalling yard – its types. Track Maintenance Necessity, types, Tools required and their function, orgnisation, duties of permanent way inspector,gang mate key man. Topic 3. Bridge Engineering Specific objectives: Define different terminologies related to bridge engineering State functions of component parts of bridge Draw sketches of temporary and permanent bridges Contents: 3.1 Site selection and investigation			
Station yards , types of station yard, Passenger yards.good yard Locomotive yard — its requirements, water column , Marshalling yard — its types . • Track Maintenance Necessity, types, Tools required and their function, orgnisation, duties of permanent way inspector, gang mate key man. Topic 3. Bridge Engineering Specific objectives: > Define different terminologies related to bridge engineering > State functions of component parts of bridge > Draw sketches of temporary and permanent bridges Contents: 3.1 Site selection and investigation	station, Types of stations (way side, crossing, junction and		
yard Locomotive yard — its requirements, water column , Marshalling yard — its types • Track Maintenance Necessity, types, Tools required and their function, orgnisation, duties of permanent way inspector, gang mate key man. Topic 3. Bridge Engineering Specific objectives: > Define different terminologies related to bridge engineering > State functions of component parts of bridge > Draw sketches of temporary and permanent bridges Contents: 3.1 Site selection and investigation			
Marshalling yard – its types Track Maintenance Necessity, types, Tools required and their function, orginisation, duties of permanent way inspector,gang mate key man. Topic 3. Bridge Engineering Specific objectives: Define different terminologies related to bridge engineering State functions of component parts of bridge Track functions of component parts of bridge Track state functions of component parts of bridge Track state function and investigation			
Track Maintenance Necessity, types, Tools required and their function, orginsation, duties of permanent way inspector,gang mate key man. Topic 3. Bridge Engineering Specific objectives: Define different terminologies related to bridge engineering State functions of component parts of bridge Draw sketches of temporary and permanent bridges Contents: 3.1 Site selection and investigation	1		
Necessity, types, Tools required and their function, orgnisation, duties of permanent way inspector,gang mate key man. Topic 3. Bridge Engineering Specific objectives: Define different terminologies related to bridge engineering State functions of component parts of bridge Toraw sketches of temporary and permanent bridges Contents: 3.1 Site selection and investigation	7.7		
orgnisation, duties of permanent way inspector,gang mate key man. Topic 3 Bridge Engineering Specific objectives: Define different terminologies related to bridge engineering State functions of component parts of bridge Draw sketches of temporary and permanent bridges Contents: 3.1 Site selection and investigation			
Rey man. Topic 3. Bridge Engineering			
Topic 3. Bridge Engineering Specific objectives:			
Specific objectives: Define different terminologies related to bridge engineering State functions of component parts of bridge Draw sketches of temporary and permanent bridges Contents: 3.1 Site selection and investigation			
 Define different terminologies related to bridge engineering State functions of component parts of bridge Draw sketches of temporary and permanent bridges Contents: 3.1 Site selection and investigation			
> State functions of component parts of bridge > Draw sketches of temporary and permanent bridges Contents: 3.1 Site selection and investigation			
Contents: 3.1 Site selection and investigation			
Contents: 3.1 Site selection and investigation			
3.1 Site selection and investigation	Draw sketches of temporary and permanent ortuges		
3.1 Site selection and investigation	Contents		
Factors affecting selection of site of a bridge. Bridge alignment Collection of design data, Classification of bridges according to function, material, span, size, alignment, position of HFL. 3.2 Component parts of bridge			
Collection of design data, Classification of bridges according to function, material, span, size, alignment, position of HFL. 3.2 Component parts of bridge			
function, material, span, size, alignment, position of HFL. 3.2 Component parts of bridge			
3.2 Component parts of bridge	_		
Plan and sectional elevation of bridge showing component parts of, substructure and super structure. Different terminology such as effective span, clear span, economical span, waterway, afflux, scour, HFL, freeboard, etc. Foundation – function, types. Piers-function, requirements, types. Abutment – function, types. Wing walls – functions and types. Bearing – functions, types of bearing for RCC and steel bridges. Approaches –in cutting and embankment. Bridge flooring- open and solid floors. 3.3 Permanent and Temporary Bridges and Maintenance of Bridge08 • Permanent Bridges - Sketches and description in brief of culverts, causeways, masonry, arch, steel, movable steel bridges, RCC girder bridge, prestressed girder bridge, cantilever, suspension bridge. Temporary Bridges- timber, flying, floating bridges • Inspection and Maintenance Of Bridge Inspection of bridges-General points to be observed. Pre and post mansoon inspection-Purpose Maintenance of bridges: types – routine and special Maintenance. Topic 4. Tunnel Engineering. Specific objectives: > Draw tunnel cross sections for highways and railways. > List data for tunnel investigation and survey. > State precautions in constructions of tunnel. 12 32 Contents: 4.1			
substructure and super structure. Different terminology such as effective span, clear span, economical span, waterway, afflux, scour, HFL, freeboard, etc. Foundation – function, types. Piers-function, requirements, types. Abutment – function, types. Wing walls – functions and types. Bearing – functions, types of bearing for RCC and steel bridges. Approaches – in cutting and embankment. Bridge flooring- open and solid floors. 3.3 Permanent Bridges - Sketches and Maintenance of Bridge08 • Permanent Bridges - Sketches and description in brief of culverts, causeways, masonry, arch, steel, movable steel bridges, RCC girder bridge, prestressed girder bridge, cantilever, suspension bridge. Temporary Bridges- timber, flying, floating bridges • Inspection and Maintenance Of Bridge Inspection of bridges-General points to be observed. Pre and post mansoon inspection-Purpose Maintenance of bridges: types – routine and special Maintenance. Topic 4. Tunnel Engineering. Specific objectives: > Draw tunnel cross sections for highways and railways. > List data for tunnel investigation and survey. > State precautions in constructions of tunnel. 12 32 Contents: 4.1			
Different terminology such as effective span, clear span, economical span, waterway, afflux, scour, HFL, freeboard, etc. Foundation – function, types. Piers-function, requirements, types. Abutment – functions, types Wing walls – functions and types. Bearing – functions, types of bearing for RCC and steel bridges. Approaches –in cutting and embankment. Bridge flooring- open and solid floors. 3.3 Permanent and Temporary Bridges and Maintenance of Bridge08 • Permanent Bridges - Sketches and description in brief of culverts, causeways, masonry, arch, steel, movable steel bridges, RCC girder bridge, prestressed girder bridge, cantilever, suspension bridge. Temporary Bridges- timber, flying, floating bridges • Inspection and Maintenance Of Bridge Inspection of bridges-General points to be observed. Pre and post mansoon inspection-Purpose Maintenance of bridges: types – routine and special Maintenance. Topic 4. Tunnel Engineering. Specific objectives: > Draw tunnel cross sections for highways and railways. > List data for tunnel investigation and survey. > State precautions in constructions of tunnel. 12 32 Contents: 4.1			
span, waterway, afflux, scour, HFL, freeboard, etc. Foundation – function, types. Piers-function, requirements, types. Abutment – function, types. Wing walls – functions and types. Bearing – functions, types of bearing for RCC and steel bridges. Approaches –in cutting and embankment. Bridge flooring- open and solid floors. 3.3 Permanent and Temporary Bridges and Maintenance of Bridge08 • Permanent Bridges - Sketches and description in brief of culverts, causeways, masonry, arch, steel, movable steel bridges, RCC girder bridge, prestressed girder bridge, cantilever, suspension bridge. Temporary Bridges- timber, flying, floating bridges • Inspection and Maintenance Of Bridge Inspection of bridges-General points to be observed. Pre and post mansoon inspection-Purpose Maintenance of bridges: types – routine and special Maintenance. Topic 4. Tunnel Engineering. Specific objectives: > Draw tunnel cross sections for highways and railways. > List data for tunnel investigation and survey. > State precautions in constructions of tunnel. 12 32 Contents: 4.1			
Foundation – function, types. Piers-function, requirements, types. Abutment – function, types. Wing walls – functions and types. Bearing – functions, types of bearing for RCC and steel bridges. Approaches –in cutting and embankment. Bridge flooring- open and solid floors. 3.3 Permanent and Temporary Bridges and Maintenance of Bridge08 • Permanent Bridges - Sketches and description in brief of culverts, causeways, masonry, arch, steel, movable steel bridges, RCC girder bridge, prestressed girder bridge, cantilever, suspension bridge. Temporary Bridges- timber, flying, floating bridges • Inspection and Maintenance Of Bridge Inspection of bridges-General points to be observed. Pre and post mansoon inspection-Purpose Maintenance of bridges: types – routine and special Maintenance. Topic 4. Tunnel Engineering. Specific objectives: Draw tunnel cross sections for highways and railways. List data for tunnel investigation and survey. State precautions in constructions of tunnel. 12 Contents: 4.1		16	32
Abutment – function, types. Wing walls – functions and types. Bearing – functions, types of bearing for RCC and steel bridges. Approaches –in cutting and embankment. Bridge flooring- open and solid floors. 3.3 Permanent and Temporary Bridges and Maintenance of Bridge08 • Permanent Bridges - Sketches and description in brief of culverts, causeways, masonry, arch, steel, movable steel bridges, RCC girder bridge, prestressed girder bridge, cantilever, suspension bridge. Temporary Bridges- timber, flying, floating bridges • Inspection and Maintenance Of Bridge Inspection of bridges-General points to be observed. Pre and post mansoon inspection-Purpose Maintenance of bridges: types – routine and special Maintenance. Topic 4. Tunnel Engineering. Specific objectives: Draw tunnel cross sections for highways and railways. List data for tunnel investigation and survey. State precautions in constructions of tunnel. 12 32 Contents: 4.1			
Bearing – functions, types of bearing for RCC and steel bridges. Approaches –in cutting and embankment. Bridge flooring- open and solid floors. 3.3 Permanent and Temporary Bridges and Maintenance of Bridge08 • Permanent Bridges - Sketches and description in brief of culverts, causeways, masonry, arch, steel, movable steel bridges, RCC girder bridge, prestressed girder bridge, cantilever, suspension bridge. Temporary Bridges- timber, flying, floating bridges • Inspection and Maintenance Of Bridge Inspection of bridges-General points to be observed. Pre and post mansoon inspection-Purpose Maintenance of bridges: types – routine and special Maintenance. Topic 4. Tunnel Engineering. Specific objectives: > Draw tunnel cross sections for highways and railways. > List data for tunnel investigation and survey. > State precautions in constructions of tunnel. 12 Contents: 4.1			
Approaches –in cutting and embankment. Bridge flooring- open and solid floors. 3.3 Permanent and Temporary Bridges and Maintenance of Bridge08 • Permanent Bridges - Sketches and description in brief of culverts, causeways, masonry, arch, steel, movable steel bridges, RCC girder bridge, prestressed girder bridge, cantilever, suspension bridge. Temporary Bridges- timber, flying, floating bridges • Inspection and Maintenance Of Bridge Inspection of bridges-General points to be observed. Pre and post mansoon inspection-Purpose Maintenance of bridges: types – routine and special Maintenance. Topic 4. Tunnel Engineering. Specific objectives: > Draw tunnel cross sections for highways and railways. > List data for tunnel investigation and survey. > State precautions in constructions of tunnel. 12 Contents: 4.1	' · · · · · · · · · · · · · · · · · · ·		
Bridge flooring- open and solid floors. 3.3 Permanent and Temporary Bridges and Maintenance of Bridge08 • Permanent Bridges - Sketches and description in brief of culverts, causeways, masonry, arch, steel, movable steel bridges, RCC girder bridge, prestressed girder bridge, cantilever, suspension bridge. Temporary Bridges- timber, flying, floating bridges • Inspection and Maintenance Of Bridge Inspection of bridges-General points to be observed. Pre and post mansoon inspection-Purpose Maintenance of bridges: types – routine and special Maintenance. Topic 4. Tunnel Engineering. Specific objectives: Draw tunnel cross sections for highways and railways. List data for tunnel investigation and survey. State precautions in constructions of tunnel. 12 Contents: 4.1			
 3.3 Permanent and Temporary Bridges and Maintenance of Bridge08 Permanent Bridges - Sketches and description in brief of culverts, causeways, masonry, arch, steel, movable steel bridges, RCC girder bridge, prestressed girder bridge, cantilever, suspension bridge. Temporary Bridges- timber, flying, floating bridges Inspection and Maintenance Of Bridge Inspection of bridges-General points to be observed. Pre and post mansoon inspection-Purpose Maintenance of bridges: types – routine and special Maintenance. Topic 4. Tunnel Engineering. Specific objectives: Draw tunnel cross sections for highways and railways. List data for tunnel investigation and survey. State precautions in constructions of tunnel. Contents: 4.1	~ ~		
 Permanent Bridges - Sketches and description in brief of culverts, causeways, masonry, arch, steel, movable steel bridges, RCC girder bridge, prestressed girder bridge, cantilever, suspension bridge. Temporary Bridges- timber, flying, floating bridges Inspection and Maintenance Of Bridge Inspection of bridges-General points to be observed. Pre and post mansoon inspection-Purpose Maintenance of bridges: types – routine and special Maintenance. Topic 4. Tunnel Engineering. Specific objectives: Draw tunnel cross sections for highways and railways. List data for tunnel investigation and survey. State precautions in constructions of tunnel. Contents: Definition, necessity, advantages, disadvantages, Classification of tunnels, Shape and Size of tunnels, Tunnel Cross sections for highway 			
causeways, masonry, arch, steel, movable steel bridges, RCC girder bridge, prestressed girder bridge, cantilever, suspension bridge. Temporary Bridges- timber, flying, floating bridges Inspection and Maintenance Of Bridge Inspection of bridges-General points to be observed. Pre and post mansoon inspection-Purpose Maintenance of bridges: types – routine and special Maintenance. Topic 4. Tunnel Engineering. Specific objectives: Draw tunnel cross sections for highways and railways. List data for tunnel investigation and survey. State precautions in constructions of tunnel. 12 32 Contents: 4.1			
bridge, prestressed girder bridge, cantilever, suspension bridge. Temporary Bridges- timber, flying, floating bridges Inspection and Maintenance Of Bridge Inspection of bridges-General points to be observed. Pre and post mansoon inspection-Purpose Maintenance of bridges: types – routine and special Maintenance. Topic 4. Tunnel Engineering. Specific objectives: Draw tunnel cross sections for highways and railways. List data for tunnel investigation and survey. State precautions in constructions of tunnel. 12 Contents: 4.1	_		
Temporary Bridges- timber, flying, floating bridges Inspection and Maintenance Of Bridge Inspection of bridges-General points to be observed. Pre and post mansoon inspection-Purpose Maintenance of bridges: types – routine and special Maintenance. Topic 4. Tunnel Engineering. Specific objectives: Draw tunnel cross sections for highways and railways. List data for tunnel investigation and survey. State precautions in constructions of tunnel. 12 Contents: 4.1			
 Inspection and Maintenance Of Bridge Inspection of bridges-General points to be observed. Pre and post mansoon inspection-Purpose Maintenance of bridges: types – routine and special Maintenance. Topic 4. Tunnel Engineering. Specific objectives: Draw tunnel cross sections for highways and railways. List data for tunnel investigation and survey. State precautions in constructions of tunnel. Contents: 12 32 Contents: 16 Definition, necessity, advantages, disadvantages, Classification of tunnels, Shape and Size of tunnels, Tunnel Cross sections for highway 			
Inspection of bridges-General points to be observed. Pre and post mansoon inspection-Purpose Maintenance of bridges: types – routine and special Maintenance. Topic 4. Tunnel Engineering. Specific objectives: Draw tunnel cross sections for highways and railways. List data for tunnel investigation and survey. State precautions in constructions of tunnel. 12 Contents: 4.1			
mansoon inspection-Purpose Maintenance of bridges: types – routine and special Maintenance. Topic 4. Tunnel Engineering. Specific objectives: Draw tunnel cross sections for highways and railways. List data for tunnel investigation and survey. State precautions in constructions of tunnel. 12 Contents: 4.1			
Maintenance of bridges: types – routine and special Maintenance. Topic 4. Tunnel Engineering. Specific objectives: Draw tunnel cross sections for highways and railways. List data for tunnel investigation and survey. State precautions in constructions of tunnel. 12 Contents: 4.1			
Topic 4. Tunnel Engineering. Specific objectives: Draw tunnel cross sections for highways and railways. List data for tunnel investigation and survey. State precautions in constructions of tunnel. 12 Contents: 4.1			
Specific objectives: Draw tunnel cross sections for highways and railways. List data for tunnel investigation and survey. State precautions in constructions of tunnel. 12 Contents: 4.1			
 Draw tunnel cross sections for highways and railways. List data for tunnel investigation and survey. State precautions in constructions of tunnel. Contents: 4.1			
 List data for tunnel investigation and survey. State precautions in constructions of tunnel. Contents: 4.1			
 List data for tunnel investigation and survey. State precautions in constructions of tunnel. Contents: 4.1	> Draw tunnel cross sections for highways and railways.		
 State precautions in constructions of tunnel. Contents: 4.1	· · · · · · · · · · · · · · · · · · ·		
Contents: 4.1	· · · · · · · · · · · · · · · · · · ·	10	22
 4.1	•	12	52
Definition, necessity, advantages, disadvantages, Classification of tunnels, Shape and Size of tunnels, Tunnel Cross sections for highway	Contents:		
 Definition, necessity, advantages, disadvantages, Classification of tunnels, Shape and Size of tunnels, Tunnel Cross sections for highway 	4.116		
tunnels, Shape and Size of tunnels, Tunnel Cross sections for highway			
	<u> </u>		

Tunnel investigations and surveying –Tunnel surveying locating center line on ground, transferring center line inside the tunnel. Shaft - its purpose and construction.		
4.216		
 Methods of tunneling in Soft rock-needle beam method, fore-poling method. Line plate method, shield method. Methods of tunneling in Hard rock-Full-face heading method, Heading and bench method, drift method 		
 Precautions in construction of tunnels Drilling equipments-drills and drills carrying equipments, Types of explosives used in tunneling. Tunnel lining and ventilation-Purpose and methods 		
Total	48	100

Learning Resources: 1. Books:

Sr. No.	Title	Author	Publisher	
01	Railway Engineering	S.C. Saxena	Dhanpatrai & sons	
02	Railway Track	K.R. Antia	The New Book Co. Pvt. Ltd Mumbai	
03	Principles of Railway Engineering	S.C. Rangwala	Charotar Publication	
04	Principles and Practice of Bridge Engineering	S.P. Bindra	Dhanpatrai & sons	
05	A Text book Transportation Book of Engineering	N.L.Arora and S.P. Luthra	IPH New Delhi	
06	Elements of Bridge Engineering	J.S. Alagia	Charotar Publication	
07	Road railway and bridges	Birdi and Ahuja	Std.Book house	

2. IS, BIS and International Codes:

Sr. No.	Title
01	IS 4880,I.S.5878,Part-I to X

Course Name: Civil Engineering Group

Course Code: CE/CR/CS/CV

Semester: Fourth

Subject Title: Advanced Surveying

Subject Code: 17419

Teaching and Examination Scheme:

Teaching Scheme			Examination Scheme						
TH	TU	PR	PAPER HRS	TH	PR	OR	TW	TOTAL	
03		04	03	100	50#		50@	200	

NOTE:

- > Two tests each of 25 marks to be conducted as per the schedule given by MSBTE.
- > Total of tests marks for all theory subjects are to be converted out of 50 and to be entered in mark sheet under the head Sessional Work (SW).

Rationale:

In search of precision and accuracy surveyor has to use more precise instruments like transit theodolite, micro optic theodolite, digital theodolite, total station and digital planimeter. Being a versatile instrument theodolite can be used more precisely for all civil engineering survey works. After studying theodolite survey student will able to precisely measure horizontal and vertical angles and calculate coordinates of various stations. After studying components of curve students will able to set the curve.

After studying Tacheometry student will able to find horizontal distances and elevations of various stations. After studying contouring student will able to prepare and interpret contour map.

With the use of planimeter student will able to calculate area of contour and volume occupied. It is intended to abreast with new technology for which study and use of Total station becomes inevitable.

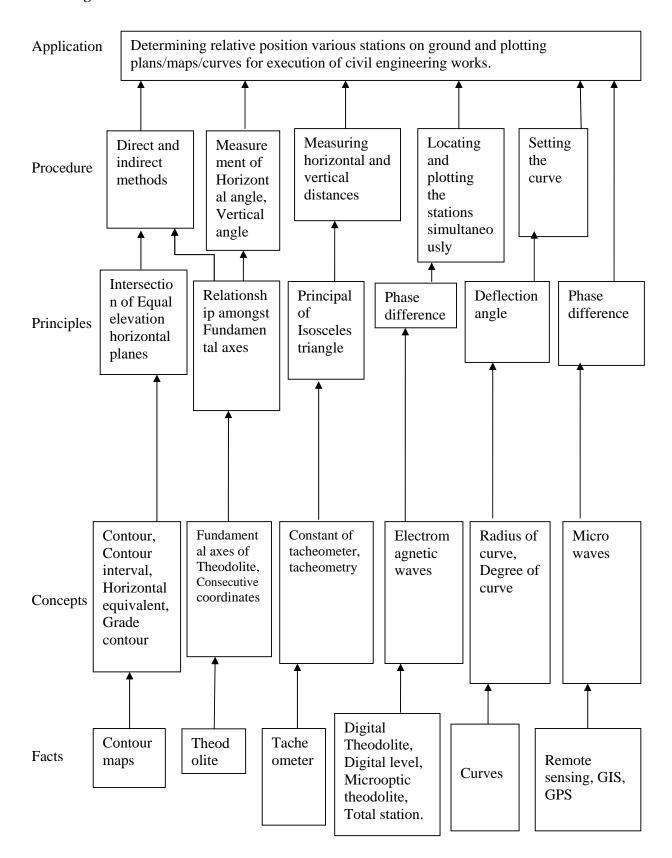
Geographical Information System (GIS) is rapidly used in technological field which intend to assess real-world problems. GIS backed by modern computers allow us to benefit from visual power of maps. It is the time demand to nurture civil engineers with latest surveying technology.

General objectives

Students will be able to:

- Understand handling and use of various survey instruments for field observations.
- Understand linear and angular measurements
- Select suitable instruments and appropriate method of survey.
- Understand the preparation of maps from the field observations.
- Interprete survey maps.

Learning Structure:



Theory:

Topic and Contents	Hours	Marks
Topic 1. Contouring		
Specific objectives:		
> State the meaning of contour, contour interval and horizontal equivalent.		
Carry out contouring by direct and indirect method		
Interpret features of ground from contour map		
Contents:		
Concept of contour, contour interval and horizontal equivalent.		
Factors affecting contour interval, Characteristics of contours,	06	14
Interpretation of ground features from contour map, Uses of contour		
map.		
Methods of contouring, Direct method and Indirect method (block)		
contouring, Longitudinal and cross sectioning) Interpolation of		
contour and its methods,		
 Concept of grade contour, Establishing grade contour on ground, 		
Locating grade contour on contour map.		
Topic 2. Area and Volume Measurement		
Specific objectives:		
Measure the area of plans/maps.		
Compute the volume		
Contents:	0.4	10
Instruments used for measuring the area- Polar Planimeter and Digital	04	10
Planimeter. Polar Planimeter- Component parts and procedure of		
measurement of area. Simple numerical problems.		
Digital planimeter- Component parts and procedure of measurement.		
Computation of volume from contour maps by Trapezoidal and		
Priszmoidal formulae, Simple numerical problems.		
Topic 3. Theodolite Survey		
Specific objectives:		
➤ Use the theodolite for measurement of horizontal angle, deflection angle,		
magnetic bearing and vertical angle		
Carry out theodolite traversing		
Carry out calculations for Gale's traverse table.		
3.1(06)		
Types of theodolite, uses of theodolite, Component parts of transit		
theodolite and their functions, Reading the vernier of transit thedolite,		
Technical terms- Swinging, Transiting, Face left, Face right, Fundamental		
axes of transit theodolite and their relationship	12	24
3.2(08)		
Temporary adjustment of transit theodolite, Measurement of horizontal		
angle- Direct and Repetition method, Errors eleminated by method of		
repetition, Measurement of magnetic bearing of a line, Prolonging and		
ranging a line, Measurement of deflection angle, Measurement of vertical		
Angle. Permanent adjustment of transit theodolite (only relationship of		
different axes of theodolite)		
3.3(10)		
Thedolite traversing by included angle method and deflection angle		
method. Check in open and closed traverse, Calculations of bearing		
from angles, Traverse computation-Latitude, Departure, Consecutive		

cordinates, Independent cordinates, Balancing traverse by Bowditch's rule and Transit rule, Gale's table calculations, Simple numerical problems		
Topic 4. Tacheometry		
Specific objectives :		
> Use tacheometer to find horizontal and vertical distances		
Carry out contour survey by tacheometer		
Contents:		
Meaning of tacheometer and tacheometry, Principle of tacheometry,		
Essential requirement of tacheometer. Tacheometric formula for	06	12
horizontal distance with telescope horizontal and staff vertical, Field		
method for determining constants of tacheometer, Determining		
horizontal and vertical distances with tacheometer by fixed hair method		
and staff held vertical, Limitation of tacheometry Simple numerical		
problems.		
Contouring by tacheometer-Method and specific use.		
Topic 5. Modern Survey Instrument		
Specific objectives :		
> Use the microoptic theodolite for measurement of horizontal and vertical		
angle		
> Use the digital theodolite for measurement of horizontal and vertical		
angle		
Use the digital level for finding and recording reduced level.		
Use the total station for surveying work		
Contents:		
5.1(10)		
Component parts and procedure to set and use microoptic theodolite for measurement of horizontal and vertical angle, Component parts and procedure to set and use digital theodolite for measurement of horizontal	10	20
and vertical angle, Component parts and procedure to set and use digital		
level or finding and recording reduced level.		
5.2(10)		
Component parts of total station, Minimum inventory required, Set up of		
total station, Setting a back sight, Azimuth mark, Measurement with		
total station, General setting required for all stations, Field book		
recording, Radial shooting, Survey station description by codes,		
Instrument station entry, Data retrieval, Field generated graphics, Lay		
out using Total station.		
Topic 6. Curves		
Specific objectives:		
➤ List components of simple circular curve		
Set simple circular curve by offsets from long chord and Rankine's		
deflection angle method	06	12
Contents:	06	12
 Necessity of curve, Classification of curve, Notation of simple circular 		
curve, Designation of curve		
 Setting simple circular curve by offsets from long chord and Rankine's 		
deflection angle method, Simple numerical problems.		
Topic 7. Remote sensing and GIS		
Specific objectives:	04	08
Descibe remote sensing process		
➤ Identify the components of GIS		

State applications of GPS		
Contents:		
 Definition of remote sensing, Concept of remote sensing, Types of 		
remote sensing system-Passive system, Active system, Distance of		
remote sensing, Remote sensing data, Remote sensing processs,		
Application of remote sensing, Advantages of remote sensing,		
Limitations of remote sensing		
 Definition of GIS, Key components of GIS, Application of GIS in Land 		
information, Environmental field.		
 Introduction to GPS, Application of GPS in civil engineering. 		
Total	48	100

Practicals:

Skills to be developed:

Instructions: Intellectual Skills:

- Understand different instruments for linear measurement and leveling.
- Understand the method of taking observations with the survey instruments.
- Understand specific use of various types of survey instruments.
- Identify the errors of the survey instruments.

Motor Skills:

- Measure distances, Bearings and finding Reduced Levels with various survey instruments.
- Recording of survey field data collected in Field Book and Leveling Book.
- Prepare drawing (plans/maps) using survey data.
- Reading and Interpretation of drawing (plans/maps).

List of Practicals:

- Group size for survey practical shall be about five students.
- Each teaching staff shall handle maximum two groups.
- Students shall record the observations in Field Book at field itself.
- One full day per project is required for project survey work.
- Drawing and plotting should be considered as a part of practical.
- Term work shall consists of record of all practicals and projects in field book and drawing sheets for the given projects.
 - 1. Carry out Block contouring of plot 30 m x 30 m with each block 5mx5m
 - 2. Locate a contour on a field by direct contouring method.
 - 3. To find area of given contour map with polar planimeter and digital planimeter
 - 4. Understanding different components of transit theodolite, Temporary adjustment and reading the vernier and recording it.
 - 5. Measurement of horizontal angle by transit theodolite (direct method)
 - 6. Measurement of horizontal angle by transit theodolite (repetition method)
 - 7. Measurement of magnetic bearing by transit theodolite
 - 8. Measurement of deflection angle by transit theodolite
 - 9. Measurement of vertical angle by transit theodolite
 - 10. Find constants of tacheometer
- 11. To find horizontal distance and elevation of given object with tacheometer

- 12. Measure horizontal and vertical angle with micro-optic theodolite
- 13. Measure horizontal and vertical angle with digital theodolite
- 14. Use total station for measuring horizontal angle, vertical angle, horizontal distance, sloping distance, vertical distance.
- 15. Layout with total station
- 16. Setting curve by offset from long chord method
- 17. Setting curve by Rankine's deflection angle method

Mini Projects:

- 1. Carry out Block contouring project for a plot 100mx120m with a block size 10mx10m plot the contours on imperial drawing sheet.
- 2. Theodolite survey for a closed traverse (5-6) sides and locating the details of buildings. Plotting the Gale's table and traverse on A1 size imperial drawing sheet.
- 3. Carry out block contouring using total station for a plot of 100x120 meter with block size of 5 m x5m on sloping ground and locate the building layout up to 100 square meter on site. Prepare the contour map and centre line plan on A-1 size imperial sheet.

Learning Resources:

1. Books:

Sr. No.	Title	Author	Publisher
1	Surveying and Leveling- 38 th edition.	N.N. Basak	Tata McGraw Hill
2	Surveying- Volume-I, II Third Edition	S.K. Duggal	Tata McGraw Hill
3	Surveying and Leveling-1,II	T.P. Kanetkar and Kulkarni	Pune Vidyarthi Grigh Prakashan
4	Surveying and Leveling-1	Dr. B.C. Punmia	Laxmi Publication
5	Surveying and Leveling	R. Subramanian	Oxford university press
6	Advance Surveying	Satheesh Gopi, N. Madhu	Pearson
7	Remote sensing and GIS	Basudeo Bhatta	Oxford university press
8	Surveying,(seventh edition)	Arthur Bannister	Pearson

Course Name: Civil Engineering Group

Course Code: CE/CS/CR/CV

Semester: Forth

Subject Title: Geo Technical Engineering

Subject Code: 17420

Teaching and Examination Scheme

Teaching Scheme			Examination Scheme					
TH	TU	PR	PAPER HRS	TH	PR	OR	TW	TOTAL
03		02	03	100	-1	-1	25@	125

NOTE:

- > Two tests each of 25 marks to be conducted as per the schedule given by MSBTE.
- > Total of tests marks for all theory subjects are to be converted out of 50 and to be entered in mark sheet under the head Sessional Work (SW).

Rationale:

Geotechnical engineering is the important for every structure, since all structures rest on soil. The stability of these structures depends upon behavior of soil and bearing capacity of soil to carry loads under different loading conditions. Formation of soil and rocks, defects in rocks, soil behavior, and soil as an engineering material are essential parameter to an engineer. The design of foundation of buildings, dams, towers, embankments, roads, railways, retaining walls, bridges is mainly governed by these above stated parameters.

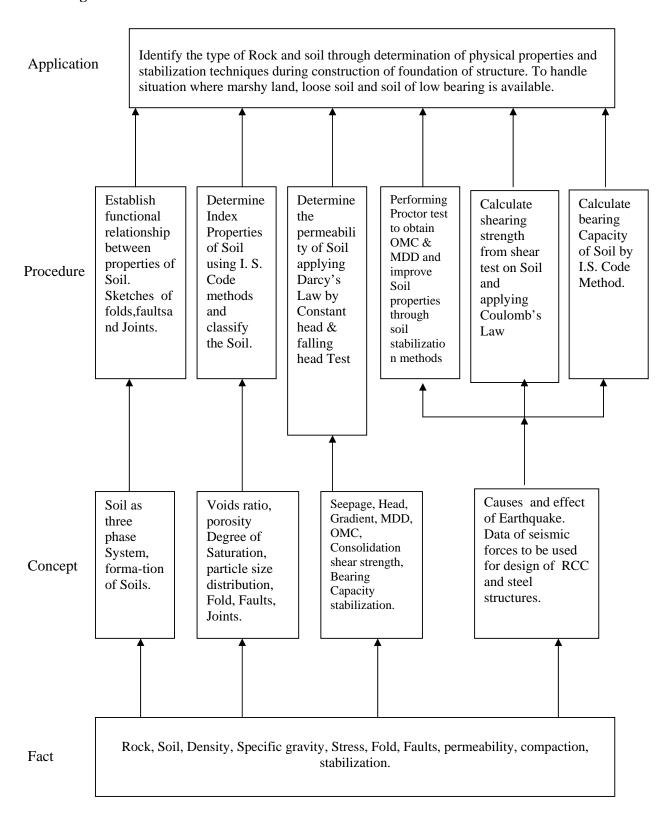
The content of this subject are also useful in designing basement, underground tank and underwater structures. Knowledge of geology, soil characteristics, and stress distribution under loading on soil, bearing capacity of soil is also useful to every engineer in the design, execution and stability analysis of structures.

General Objectives:

Students will be able to

- 1) Know types of rocks and their formation, ground water table, detail investigation, mineralogy, earthquake forces and their effects.
- 2) Understand the structure and sub soil strata of earth.
- 3) Understand the causes and effects of earth quake
- 4) Understand soil properties and interpretation of results of test on soil.
- 5) Understand the suitability of foundation based on soil condition at site.
- 6) Know importance of shear strength, bearing capacity, stability of slopes and techniques of stabilization of soil.

Learning Structure:



Theory:

Торіс	Hours	Marks
Topic 1: General geology, mineralogy and petrology.		
Specific Objectives:		
State purpose of geology in civil engineering.		
Describe different structure and composition of earth.		
Contents:		
• Introduction of geology, different branches of geology, importance of	04	06
geology for civil engineering structure and composition of earth.		
Introduction to mineralogy, physical properties of minerals depending		
on light and state of aggregation.		
• Introduction of petrology, definition of a rock, classification based on		
their genesis (mode of origin), formation, classification and		
engineering uses of igneous, sedimentary and metamorphic rocks.		
Topic 2: Structural Geology		
Specific Objectives:		
> State the meaning of different terms related to structural geology.		
State causes and condition of formation of fold, fault and joints. Contents:	02	06
 StructuralGeology: Definition, importance, Outcrop, dip, strike, folds- 		
Definition, parts and types, Joints- Definition and classification, Faults		
Definition, parts and Types Definition and classification, Paults	-	
Topic 3: Physical Geology.		
Specific Objectives:		
> State the effect of weathering on rocks.		
 Describe the Earth movement and Volcanism. 		
Contents:		
• Introduction of Physical geology, weathering-Definition, Types. Soil-		
Definition, formation of soil, classification of soils.	06	12
• Earthquakes-Definition, Terminology-focus, Epicenter, Intensity,		
Seismograph, Isoseismic lines. Classification of Earthquakes based on		
focus, origin, Richter's scale. Causes and effect of earthquakes. Record	l	
of earthquake, seismic waves Indian earthquakes, earthquake resistant		
structures		
Topic 4: Overview Geotechnical Engineering		
Specific Objectives:		
State purpose of Soil as construction and Engineering material.		
Describe field application of Geo-technical Engineering.		
IS definition of soil, Importance of soil in Civil Engineering as	02	06
construction material in Civil Engineering Structures, as foundation	02	
bed for structures		
 Field application of geotechnical engineering for foundation design, 		
pavement design, design of earth retaining structures, design of earther		
dams, salient features of earthen dam in Maharashtra and India.		
Topics 5: Physical Properties of Soil		
Specific Objectives:		
> State the different physical properties of Soil.	12	26
Classify the soil as per IS classification.		
Contents:		

5.1 Soil Properties		
• Soil as a three phase system, water content, determination of water		
content by oven drying method as per IS code, void ratio, porosity and		
degree of saturation, density index, unit weight of soil mass – bulk unit		
·		
weight, dry unit weight, unit weight of solids, saturated unit weight,		
submerged unit weight, determination of bulk unit weight and dry unit		
weight by core cutter method and sand replacement method as per IS		
code, specific gravity, determination of specific gravity by pycnometer.		
5.2 Consistency Limits of Soil (8 Marks)		
 Consistency of soil, stages of consistency, Atterberg's limits of 		
consistency viz. Liquid limit, plastic limit and shrinkage limit,		
plasticity index, determination of liquid limit, plastic limit and		
shrinkage limit as per IS code.		
5.3 Grading of Soils		
Particle size distribution, mechanical sieve analysis as per IS code		
· · · · · · · · · · · · · · · · · · ·		
particle size distribution curve, effective diameter of soil, Uniformity		
coefficient and coefficient of curvature, well graded and uniformly		
graded soils, particle size. classification of soils, I.S. classification of		
soil.		
Topics 6: Permeability and Shear Strength of Soil.		
Specific Objectives:		
State the factors affecting the permeability of soil.		
Describe the shear failure of cohesive and Non-cohesive soil.		
Contents:		
 Definition of permeability, Darcy's law of permeability, coefficient of 		
permeability, factors affecting permeability, determination of		
coefficient of permeability by constant head and falling head	06	16
permeability tests, simple problems to determine coefficient of		
permeability. Seepage through earthen structures, seepage velocity,		
seepage pressure, phreatic line, flow lines, application of flow net, (No		
numerical problems.)		
 Shear failure of soil, field situation of shear failure, concept of shear 		
strength of soil, components of shearing resistance of soil – cohesion,		
internal friction. Mohr-coulomb failure theory, Strength envelope,		
strength Equation for purely cohesive and cohesion less soils. Direct		
shear test and vane shear test –laboratory methods.		
Topics 7: Bearing Capacity, Compaction and Stabilization of Soil		
Specific Objectives:		
 Describe the procedure of test for Bearing Capacity of soil. 		
> State the necessity of compaction and stabilization of soil.		
Contents:		
7.1 Bearing capacity and theory of earth pressure (14 Marks)		
 Concept of bearing capacity, ultimate bearing capacity, safe bearing 	16	28
	10	20
capacity and allowable bearing pressure, Introduction to Terzaghi's		
analysis and assumptions made effect of water table on bearing		
capacity.		
 Field methods for determination of bearing capacity – Plate load test 		
and standard penetration test. Test procedures as Per IS: 1888 & IS:		
2131.		
 Definition of earth pressure, active earth pressure and passive earth 	1	

Practicals:

Skills to be developed:

Intellectual Skills:

- 1. Identify type of rocks and mineral.
- 2. Identify properties of soil.
- 3. Interpret test results.
- 4. Understand IS procedure of testing.

Motor Skills:

- 1. Measure the quantities accurately.
- 2. Handle the instruments carefully.

List of Practicals:-

- 1. Identity different rocks specimen.
- 2. Prepare chart of different mineral families with physical properties.
- 3. (A) Determine water content of given soil sample by oven drying method as per I.S. 2720 part- II

And

- 3. (B) Determine specific gravity of soil by pycnometer method as per I.S. 2720 part- III.
- 4. (A) Determine dry unit weight of soil in field by core cutter method as per I.S. 2720 part-XXIX.

\mathbf{OR}

- 4. (B) Determine dry unit weight of soil in field by sand replacement method as per I.S. 2720 part- XXVIII.
- 5. Determine Liquid Limit and Plastic Limit of given soil sample as per I.S. 2720 part- V.

- 6. Determine grain size distribution of given soil sample by mechanical sieve analysis as per I.S. 2720 part- IV.
- 7. (A) Determine co efficient of permeability by constant head test as per I.S. 2720 past- XVII

<u>OR</u>

- 7. (B) Determine co efficient of permeability by falling head test as per I.S.
- 8. (A) Determine shear strength of soil by direct shear test as per I.S. 2720 part- XIII

<u>OR</u>

- 8. (B) Determine shear strength of soil by vane shear test as per I.S. 2720 part- XXX
- 9. Determine MDD and OMC by standard proctor test of given soil sample as per I.S. 2720 part- VII.
- 10. Identify and classify soil by conducting field tests-Visual inspection, Dry strength test, Dilatancy test and Toughness test. (Organize visit to construction site)

Note: For experiments 4, 7 and 8, divide batch in two sub groups and allot experiment 'A' to one sub group and 'B' to other sub group.

Learning Resources:

1. Books:

Sr. No.	Author	Title	Publisher
1	M.T. Maruthesha	A text book of applied Engineering	New age International
	reddy.	Geology.	Publishers
2	Dr.R.B.Gupte	A text book of Engineering	Pune Vidyarthi Griha
	Dr.K.B.Gupte	Geology.	Prakashan.
3.	Prof.T.N.Ramamurthy	Geotechnical Engineering (Soil	S Chand and Company
٥.	& Prof.T.G.Sitharam	Mechanics)	LTD.
4	Dr.B.C.Punmia	Soil Mechanics and Foundation	Standard Book House,
4	DI.D.C.Fuiillia	Engineering	New Delhi.

2. IS, BIS and International Codes:

- 1. Is 2809-1972-Glossary of Terms and Symbols Relating To Soil Engineering?
- 2. Is 4410-Part Vii-1968-Engineering Geology
- 3. Is 1892-1979-Code oOf Practice For Sub Surface Investigation of Foundation
- 4. Is 2132-1986-Code of Practice For Thin Walled Tube Sampling
- 5. Is 2720-Test For Soil Part 1-1983 To Part 29

3. Websites:

www.totalgte.com, www.igs.org.in, www.gsi.gov.in, www.igsjournal.org, www.geology.com

Course Name: Civil Engineering Group

Course Code: CE/CS/CR/CV

Semester: Fourth

Subject Title: Hydraulics

Subject Code: 17421

Teaching and Examination Scheme:

Teaching Scheme			Examination Scheme					
TH	TU	PR	PAPER HRS	TH	PR	OR	TW	TOTAL
03		02	03	100	25#	-1	25@	150

NOTE:

- > Two tests each of 25 marks to be conducted as per the schedule given by MSBTE.
- > Total of tests marks for all theory subjects are to be converted out of 50 and to be entered in mark sheet under the head Sessional Work (SW).

Rationale:

Hydraulics is a branch of engineering science which deals with behavior of liquids at rest as well as in motion. It forms the basis of core engineering subjects like Irrigation Engineering, Bridge Engineering and Inland water transport.

Problems in the field of water supply, irrigation, navigation can be solved by applying principles of Hydraulics.

Physical properties of water will be useful in the analysis of the flow of water through pipes, open channels.

The measurement of flow through pipe and open channel will be useful in the design of water supply system, design of irrigation channels and assessment of water charges for water supply and filed of irrigation.

The measurement of flow in open streams, flow over the spillways will be useful for regulation of flood discharge.

The empirical formulae developed in hydraulics are useful in solving engineering problems.

Thus this subject will help students in the hydraulic design of various civil engineering structures.

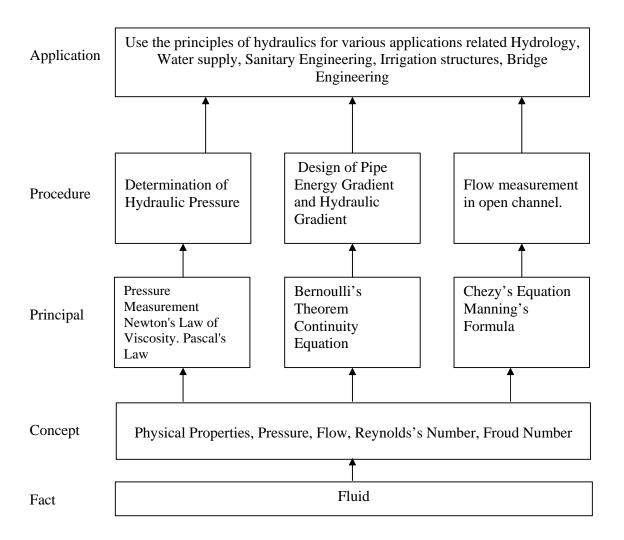
General Objectives:

The students will able to:

- 1. Understand principles of pressure measuring devices and computation of hydrostatic pressure and center of pressure
- 2. Identify the types of fluid flow.
- 3. Estimate the loss of head for flow through pipes.
- 4. Estimate the diameter of pipes for different arrangements of pipes.

- 5. Design most economical channel section.
- 6. Estimate the discharge over weirs and notches.
- 7. Understand the velocity of flow in open streams as well as in pipes.
- 8. Decide horse power of pump and selection of pump.

Learning Structure:



Theory:

Topic and Contents	Hours	Marks
Topic 1: Properties of fluid		
Specific Objectives:		
Differentiate between fluids with solids		
List properties of fluids		
Contents:		
 Definition of fluid, Fluid mechanics and Hydraulics, Hydrostatics, Hydrodynamics. Difference in behavior of liquid with solids, Application of hydraulics with respect to irrigation and environmental engineering. Physical properties of fluid and standard values of Mass density, Weight density, Specific volume, Specific gravity, Surface tension and Capillarity, Compressibility, Viscosity, Ideal and Real fluids. Newton's law of viscosity, simple numerical problems. 	04	08
Topic 2: Hydrostatic Pressure Specific Objectives:		
> State principles, laws of hydrostatic pressure		
 State principles, laws of hydrostatic pressure Compute total hydrostatic pressure and centre of pressure on 		
different surfaces		
Contents:		
 Definition of pressure and its SI Unit. Hydrostatic pressure at a point in fluid, Pascal's law of fluid pressure. Variation of pressure in static liquid, Pressure diagram –concept and use. Total hydrostatic pressure and center of pressure-Determination of total pressure and center of pressure on vertical, inclined and horizontal plane surfaces in contact with liquid and horizontal plane surfaces in contact with liquid faces of dams, sides and bottom of water tanks sides and bottom of tanks containing two liquids. Vertical surface in contact with liquid on either side. Numerical Problems on all cases above. 	08	12
Topic 3: Measurement of Liquid Pressure In Pipes		
Specific Objectives:		
> State meaning of liquid pressure, pressure head		
> State principles and uses of different pressure measuring devices		
 Concept of pressure, pressure head and its unit, conversion of pressure head of one liquid into pressure head of other liquid. Devices for pressure measurements in pipe, principles and working of Piezometer, U-tube simple manometers, U-tube differential manometers, Inverted manometers. Numerical problems. on manometers Bourdon's pressure gauge – construction and principle of working. 	04	12
Topic 4: Fundamentals of Fluid Flow		
Specific Objectives:		
> Identify type of flow		
> State the use of Reynolds number	06	12
➤ List the components of energy of liquid flow		
Write the statement of Bernoulli's theorem as applied to flow of		
liquid.		

Contents:		
• Types of flow- Gravity flow, pressure flow.steady and unsteady flow,		
uniform and non- uniform flow, laminar and turbulent flow. Various		
combinations of above flows with practical examples.		
Reynolds number and its application. Stream line and equi-potential		
line. Flow net and its use.		
 Discharge and its unit, continuity equation for liquid flow. 		
• Energy of flowing liquid – datum head, velocity head, pressure head.		
Bernoulli's theorem- statement, assumptions, equation.Loss of		
energy and Bernoulli's modified equation.		
Numerical Problems on all above topics.		
Topic 5: Flow of Liquid Through Pipes		
Specific Objectives:		
List various losses in flow through pipes		
Estimate loss of head for flow through pipes		
List various pipe arrangements and calculate diameter of pipe		
Contents:		
5.1 Loss of energy or loss of head in flow through pipe06		
 Loss of head due to friction- Darcy-Weisbach Equation. 		
 Moody's diagram and its use, common range of friction factor for 		
different types of pipe materials.		
 Minor loss of head in flow through pipe- loss of head due to sudden 	08	16
contraction, sudden expansion, entrance and exit losses. Losses in	08	10
various pipe fittings.		
5.2 Different Pipes arrangements and hydraulic gradient		
line10		
 Flow through pipes in series and parallel pipes. 		
Syphon pipe.		
Equivalent pipe- Dupit's equition.		
Hydraulic Gradient Line and Energy Gradient Line		
 Water Hammer- concept, causes, effects and remedial measures. 		
 Use of Nomograms for design of pipe. 		
Numerical Problems on above topics.		
Topic 6: Flow Through Open Channel		
Specific Objectives:		
Work out discharge through open channel		
Design most economical section of channel		
Contents:		
6.1 Open channel flow04		
Definitions of open channel flow. The state of the		
• Types of channels- artificial and natural. Different shapes of	07	16
artificial channels. Geometrical properties of channel sections-wetted		
area, wetted perimeter, hydraulic radius, hydraulic mean depth.		
Types of flow in open channel- steady, unsteady and uniform, non- uniform flow.		
uniform flow.		
6.2 Determination of discharge through open channel		
Chezy's equation and Manning's equation. Matter a provided the manufacture of the provided to the provid		
 Most economical channel sections- conditions for most economical rectangular and trapezoidal channel sections. 		
6.3 Hydraulic Jump04		

T_0	tal	48	100
functions, working, selection.			
 Turbine- Types-impulse and reaction, components and their 			
 Selection and choice of pump. 			
pump- component parts and their function, principle of working.			
Centrifugal pump, Reciprocating pump, Submersible pump and Jet			
problems.			
Pump. Computation of power required for pump. numerical			
 Suction head, delivery head, static head and manometric head of 		04	08
 Pumps- Definition and types. 			
Contents:			
Calculate power for pump			
situations			
Identify various types of pumps and their uses in different			
Specific Objectives:			
Topic 8: Pumps and Turbines			
Numerical Problemson all above topics			
 Study and use of water meter. 			
 Velocity measuring devices-floats, pitot tube, Current meter. 			
Velocity area method of discharge measurement			
 Weirs- Types, discharge over rectangular sharp crested weir. 			
Expression for discharge.			
 Notches –Types- Rectangular, 'V', Trapezoidal notches. 			
7.2 Discharge measuring devices for open channel08			
Discharge through small sharp edged circular orifice.			
orifice (C_d, C_c, C_v) , relation between them and their determination,		07	16
 Flow through orifice-Definition, use, types. Hydraulic Coefficients 	of		
discharge through venturimeter.			
 Venturimeter- component parts, its working, determination of 			
7.1 Discharge measuring devices for pipes			
Contents:			
Determine discharge through pipes and open streams			
> Understand principles and working of flow measuring devices			
Specific Objectives:			
Topic 7: Flow Measurement Techniques			
Numerical Problems.on above all topics			
-			
Froud's number and its significance.Hydraulic Jump, its occurrence in field, use .			

Practicals:

Skills to be developed

Intellectual Skills: 1) Interpret test results

2) Calculate parameters

3) Interpret graphs

Motor Skills: 1) Observe and measure different parameters and record accurately

2) Operate the equipments

3) Handle various apparatus

4) Draw graphs

List of Practicals:

- 1. Measure pressure head and pressure intensity by using piezometer and simple U-tube manometer and demonstrate Bourdon's tube pressure gauge for measurement of positive and negative gauge pressure.
- 2. Measure pressure difference by using differential U-tube manometer and inverted U tube differential manometer.
- 3. Calculate total head at different cross sections of a given pipe to verify Bernoulli's theorem.
- 4. Identity type of flow through a pipe using Reynolds's apparatus.
- 5. Determine friction factor for given pipes of different diameters using Darcy weisbach equation.
- 6. Determine minor losses of head due to sudden enlargement, sudden contraction, bend and elbow in pipe.
- Calculate chezy's and Manning's constant for a given rectangular tilting flume and demonstrate Hydraulic jump.
- 8. Determine coefficient of discharge for a given Venturimeter.
- 9. Determine coefficient of discharge for a given rectangular and triangular notch.
- 10. Determine Hydraulic coefficients for small circular sharp edged orifice.
- 11. Determine Hydraulic coefficients for small circular sharp edged orifice.
- 12. Understand construction and working of centrifugal and reciprocating pumps with the help of model of charts and collect catalogues of pumps and use it for selection of pump for design discharge and head.

Learning Resources:

1. Books:

Sr. No.	Author	Title	Publisher	
01	Dr. P. N. Modi Dr. S. M. Seth	Hydraulics & Fluid Mechanics	Standard Book House, Dehli	
02	Dr. R. K.Bansal	Fluid Mechanics & Hydraulic Mechanics	Laxmi Publication New Delhi	
03	R. S. Khurmi	A Text Book of Hydraulics, Fluid Mechanics, Hydraulic Machines	S.Chand & Company Ltd. New Delhi	
04	S. Ramamurtam	Hydraulics & Fluid Mechanics	Dhanpat Rai & Sons, Delhi	
05	S. K. Likhi	Hydraulic Laboratory Manual	T.T.T.I.Chandhigrah	
06	Dr. S. K. Ukarande	Fluid Mechanics and Hydraulics	Ane Books Pvt. Ltd. ISBN 9789381162538	

2. Models and Charts etc.:

Model of pumps, hydraulic jump and pipe fittings.

3. Websites: 1) www.howstuffworks.com

w.e.f Academic Year 2012-13 'G' Scheme

Course Name: Civil Engineering Group

Course Code: CE/CS/CR/ CV

Semester: Fourth

Subject Title: Theory of Structures

Subject Code: 17422

Teaching and Examination Scheme:

Teaching Scheme					Examinati	on Scheme		
TH	TU	PR	PAPER HRS	TH	PR	OR	TW	TOTAL
03	01		04	100				100

NOTE:

> Two tests each of 25 marks to be conducted as per the schedule given by MSBTE.

> Total of tests marks for all theory subjects are to be converted out of 50 and to be entered in mark sheet under the head Sessional Work (SW).

Rationale:

Civil engineering structures are mainly made-up of column, Beam and Slabs and these structures are subjected to axial as well as eccentric loading. These structures may be determinant or indeterminate in nature. The members like fixed beam, continuous beam, portal frame are indeterminate structures.

The content on calculations of actual shear stresses, bending moments and deflections which are developed in various structural members will be useful in analyzing the forces in these members which is further useful in design of these members. Analysis of member for deflection, combined direct and bending stresses will be useful in safe design of various structural members.

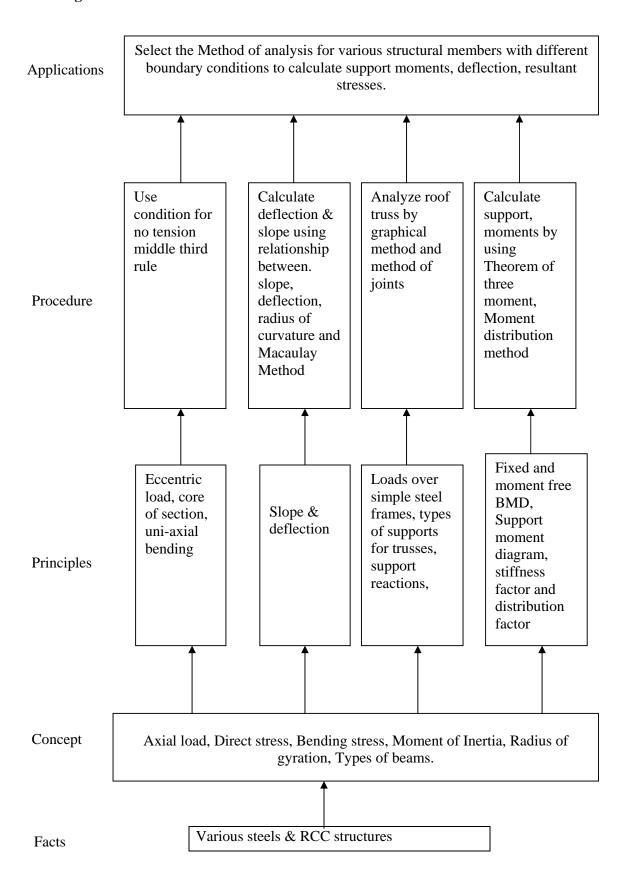
Thus the total contents of this subject forms the basic for the efficient and safe design of steel and RCC structures. .

General Objectives:

The students will be able to-

- 1. Understand the stresses in the members due to eccentric load and wind pressure
- 2. Understand shear force and bending moment diagram for Fixed and continuous beams for various external loading on them.
- 3. Understand the shear force and bending moment diagrams for beams subjected to point load and uniformly distributed load.
- 4. Understand analysis of forces in various members of steel roof trusses for different spans.

Learning Structure:



Theory Content:

Topic and Contents	Hours	Marks
Topic 1: Direct and Bending Stresses		
Specific Objectives:		
List direct and eccentric loads on columns.		
Write conditions of no tension for beams, columns and pillars.		
Draw stress distribution diagram at bases of column, pillars and		
chimneys subjected to wind pressure.		
Contents:		ļ
1.1(12 Marks)		ļ
 Introduction of direct and eccentric loads, 		
Eccentricity about one principal axis, nature of stresses		
 Maximum and minimum stresses, resultant stress distribution 	10	20
diagram.	10	20
 Condition for no tension or zero stress at extreme fiber 		
 Limit of eccentricity, core of section for rectangular and circular 		
cross sections		
Middle third rule.		
1.2(08 Marks)		
 Chimneys subjected to wind, rectangular and circular cross section, 		
wind pressure, coefficient of wind pressure, stress distribution		
diagram at base.		
 Walls subjected to horizontal pressure & stress distribution at base. 		
Topics 2: Slope and Deflection		
Specific Objectives:		
 State meaning of slope and deflection and stiffness of simply supported beams and cantilevers. Calculate slope and deflection of simply supported and cantilever beam subjected to point load and UDL by Macauley method. State relationship between slope and deflection and radius of curvature. 		
Contents:		
2.1(08 Marks)		
 Concept of slope and deflection, stiffness of beams. 	10	20
 Relation among bending moment, slope deflection and radius of 		
curvature, differential equation (no derivation), double integration		
method to find slope and defection of simply supported and		
cantilever beam.		
2.2(12 Marks)		
Macaulay's method for slope and deflection, application to simply		
supported and cantilever beam subjected to concentrated and		
uniformly distributed load on entire span,.		
Topics 3: Fixed Beam		
Specific Objectives:		
State meaning of fixity effects and list advantages of fixed beam. Write the principle of superposition		
> Write the principle of superposition. > Draw RMD and SED for fixed beams with point load and UDI	06	12
Draw BMD and SFD for fixed beams with point load and UDL.		
Contents:		
Fixed Beam		
1 Med Douin	L	

• Concept of fixity, effect of fixity, advantages and disadvantages of		
fixed beam.		
Principle of superposition.		
• Fixed end moments from first principle for beam subjected to UDL		
over entire span, central point load, Point load other than mid span.		
Application of standard formulae in finding moments and drawing		
S.F. and B.M. diagrams for a fixed beam (Derivation need not be		
asked in the examination).		
Topics 4: Continuous Beam		
Specific Objectives:		
State the effects of continuity of beams and nature of moments induced. Write Colorway's theorem of three moments (No derivation)		
Write Calpeyron's theorem of three moments (No derivation)		
> Draw sketches of BMD and SFD for continuous beams.		
Contents: Continuous Beam		
	00	1.0
 Definition, effect of continuity practical example, nature of moments induced due to continuity, concept of deflected shape 	08	16
		ļ
• Application of theorem maximum up to three spans and two unknown support moment only, Support at same level, spans having		
same and different moment of inertia subjected to concentrated loads		
and uniformly distributed loads over entire span.		
 Drawing SF and BM diagrams for continuous beams. 		ļ
Topics 5: Moment Distribution Method		
Specific Objectives:		
List introduction and sign convention for fixed end moments.		
 State meaning of carry over factor, stiffness factor and distribution 		
factor.		
> Draw BMD, SFD with support at same level.		
Contents:		
Moment Distribution Method.		
• Introduction gion convention	08	16
 Introduction, sign convention Carry over factor, stiffness factor, distribution factor. 		
Ţ		
 Application of moment distribution method for various types of continuous beams subjected to concentrated loads and uniformly 		
distributed load over entire span having same or different moment of		
inertia up to three spans and two unknown support moment only, SF		
and BM diagrams (Supports at same level)		
 Introduction to portal frames – Types of portal frames (No problems 		
shall be asked on portal frames).		
Topic 6: Simple Frames		
Specific Objectives:		
List different types of roof trusses.		
> State conditions for redundant and non- redundant frames.	0.6	16
List types of forces in different members.		
Contents:		
Simple Frames		
Types of trusses (Simple, Fink, compound fink, French roof truss,		
Types of trasses (Shiple, Thix, compound thix, Trenen 1001 truss,		

pratt roof truss, Howe roof truss, North light roof truss, King post		
and Queen post roof truss)		
 Calculate support reactions for point loads at nodal points. 		
 Calculate forces in different members by using method of joints and Method of sections. 		
Graphical method of analysis of truss.(No problem in the theory examination)		
Total	48	100

Tutorial:

Questions from any two old QP shall be given for tutorial on each topic. Students shall solve these problems in a separate note book. The staff member shall assess these work batchwise.

Learning Resources:

Books:

Sr. No.	Author	Title	Publisher
01	S. B. Junnarkar	Junnarkar Mechanics of structures Volume-I,II	
02	S. Ramanrutham	Theory of Structures	Dhanpatrai & Sons, Delhi
03	R. S. Khurmi	Theory of Structures	S.Chand Publications, Delhi
04	G.S. Pandit & S.P.Gupta	Theory of Structures	Tata Mcgraw Hill
05	West	Fundamentals of Structural Analysis	Wiley India

w.e.f Academic Year 2012-13 'G' Scheme

Course Name: Civil Engineering Group

Course Code: CE/CS/CR/CV

Semester : Fourth

Subject Title : Computer Aided Drawing

Subject Code: 17036

Teaching and Examination Scheme:

Teaching Scheme					Examinati	on Scheme		
TH	TU	PR	PAPER HRS	TH	PR	OR	TW	TOTAL
		04	-1	-	25#		25@	50

Rationale:

Drawing is a language of engineers and in the era computers, engineers prepare most accurate and descent presentation of plans to satisfy the clients. It has become the practice to prepare the drawing with the help of computer. This not only saves time, but also provides scope for immediate improvements, changes in the drawings. From the aesthetic point of view also the drawings give better presentations. Therefore, use of computer software's (Auto Cad, Felix Cad, Auto Civil) will enable Civil Engineers to prepare quality drawing in shortest possible time. Hence, it becomes mandatory for the students of Diploma in Civil Engineering to possess drafting skills with the help of software.

General Objectives:

The students will be able to –

- 1) Use different CAD commands for drawing
- 2) Prepare line plans with CAD Software
- 3) Prepare Submission drawing/ working drawing of buildings.

To develop following skills:

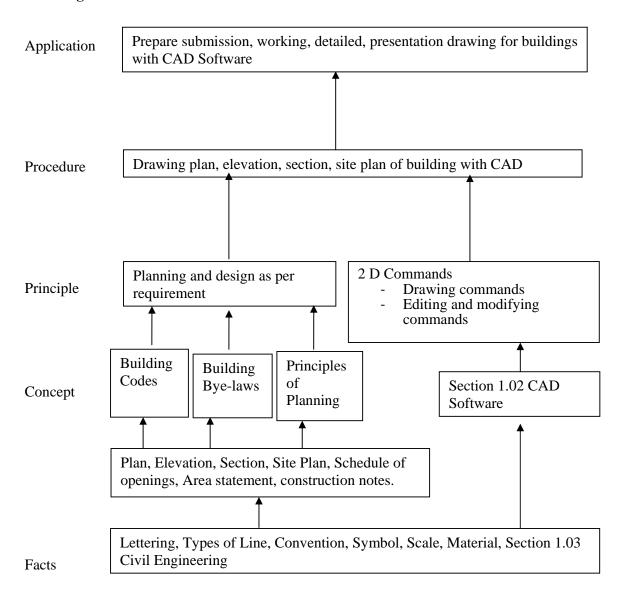
Intellectual Skills:

- Read and interpret building drawing
- Plan residential and public building as per requirement

Motor Skills:

- Prepare line plan for residential and public building
- Draw developed plan, elevation, section, site plan, foundation plan,
- Prepare schedule of openings, area statement

Learning Structure:



Theory:

Topic and Contents	Hours
Topic 1. FUNDAMENTAL OF CAD	
 CAD Software – Meaning, various CAD software's available in market, Advantages of CAD Starting up of Cad, CAD Window, Toolbar, Drop down menu, Drop down menu, Introduction of starting Auto Cad Screen. CAD fundamental, coordinate system in CAD. Absolute, Relative, Polar, Spherical, Cylindrical coordinate system, filters, Use of function key in AUTOCAD. 	08
Topic 2. CAD COMMANDS	
 WCS icon, UCS icon, coordinates, drawing limits, grid, snap, ortho features Drawing commands- line circle, arc, polyline, multiline, construction line, sp line, ellipse, polygon, rectangle, table, block, text. Editing commands – copy, move, offset, fillet, chamfer, trim, stretch, lengthen, extend, rotate, mirror, array etc. Working with hatches, fills, dimensioning, text etc. Important commands in insert menu, format menu, tools and dimensions. 	16
 Topic3. SUBMISSION AND WORKING DRAWING Preparation of line plan, detailed plan, developed plan, section, site plan, area statement Procedure for printing drawings. 	36
Topic 4. INTRODUCTION TO 3D DRAWING	
Preliminary commands required for 3D.	04
Total	64

LIST OF PRACTICALS (TERM WORK) / ASSIGNMENTS:

Submission print on A 4 size paper

(Print on A 4 size paper: Developed Plan, Elevation and Section on one page and remaining drawing on other page)

(Print on A 4 size paper: Developed Plan, Elevation and Section on one page and remaining drawing on other page)

7. Submission of soft copy of above drawing files on CD and Hard copy on A4 size paper...... 4 Hrs.

List of Equipment

S.No	Name of Equipments	Quantity
1	Personal Computer's with latest version, TFT monitor 17 inches and Window based operating system with networking	20
2	Printer	02
3	Software's : AUTOCAD	01 for 20 users

Learning Resources:

1. Books:

Sr. No.	Title	Author	Publisher		
1	AUTOCAD	David Frey	BPB Publication New Delhi		
2	Introduction To Auto Cad 2012	Nighat Yasmin	SDC Publication.		
3	AUTOCAD	Shyam & Titkoo			
4	Auto Cad 2010 Instructor	James Leach	Tata McGraw Hill		
5	Auto CAD and its Applications- Basics 2010	Terence M. Shumaker David A. Madsen David P. Madsen	Goodheart- Willcox (Duplicate of GOODW)		

2. CDs, PPTs Etc.:

SOFTWARE REQUIRED: Latest version of Auto-CAD, Build master, interior Designer, 3D- Max Studio.

3. Websites: www.zwsoft.com/cad

w.e.f Academic Year 2012-13 'G' Scheme

Course Name: Civil Engineering Group

Course Code: CE/CS/CR/CV

Semester: Fourth

Subject Title: Professional Practices-II

Subject Code: 17037

Teaching and Examination Scheme:

Teaching Scheme					Examinati	on Scheme		
TH	TU	PR	PAPER HRS	TH	PR	OR	TW	TOTAL
		03		-1		-1	50@	50

Rationale:-

Most of the diploma holders join industries. Due to globalization and competition in the industrial and service sectors the selection for the job is based on campus interviews or competitive tests.

While selecting candidates a normal practice adopted is to see general confidence, attitude and ability to communicate and attitude, in addition to basic technological concepts.

The purpose of introducing professional practices is to provide opportunity to student to undergo activities which will enable them to develop confidence. Industrial visits, expert lectures, seminars on technical topics and group discussion are planned in a semester so that there will be increased participation of students in learning process.

Objective:

To develop the following Skills:

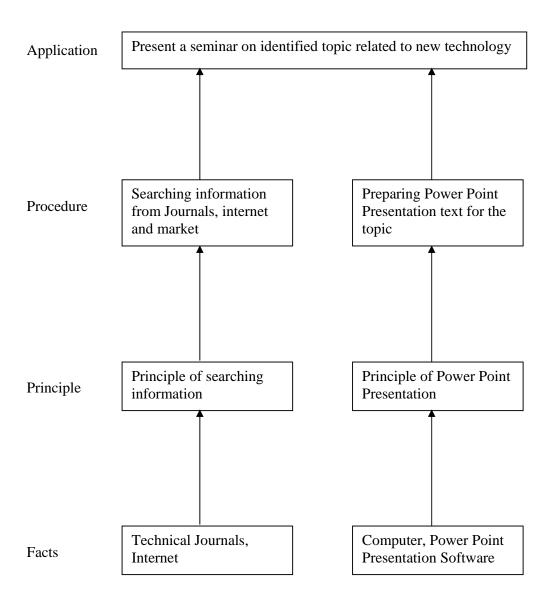
Intellectual Skills

- 1. Understand construction of different Civil Engineering works through visits.
- 2. Understand the techniques of collecting different data.
- 3. Understand the Presentation for giving the seminar.

Motor Skills

- 1. Write report on various field visits to the construction sites.
- 2. Present the seminar.

Learning Structure:



Activities

Activity No.	Content	Hours
1101	Field Visits:	
	Structured industrial visits be arranged and report of the same should be	
	submitted by the individual student, to form a part of the term work. The	
	industrial visits may be arranged in the following areas / industries (Any	12
	Three)	
	i) Bridges under construction	
1	ii) Tunnel site visit	
	iii) Railway Station	
	iv) Construction of basement / retaining wall /pile foundation	
	v) Public building under construction	
	vi) Airport / Docks and Harbour	
	vii) Visit to different construction Exhibitions	
2	Expert Lectures:	
	Lectures by Professional persons / Industrial Expert / Entrepreneur Seminars	
	based on information search, expert lectures to be organized from <u>any two</u>	
	of the following areas:	
	i) Construction of Flyovers : Special Features	
	ii) Ready Mix Concrete	_
	iii) Safety in Construction	06
	iv) Latest Trends in Construction activities like Water Proofing,	
	Centering, Cladding, Plumbing	
	v) Software for Drafting	
	vi) Any other subject related to Civil Engineering	
	vii) Introduction to Apprenticeship Training Scheme	
	Data Collection:	
	Information search can be done through manufacturers, catalogue, internet,	
	magazines, books etc. and a submit a report (any three)	
	i) Collection and reading of drawings of buildings from architect /	
	Practicing engineers and listing of various features from the	
	drawings.	
	ii) Market survey for pumps, pipes and peripherals required for multi	00
3	storied buildings.	08
	iii) Non conventional energy sources with focus on solar energy	
	iv) Elevators - Installation and Maintenance	
	v) Market survey for Advanced Construction material with respect	
	to Quality, Rate and application	
	vi) Modern products of Non-Conventional Energy like solar cooker,	
	solar lamp, solar water heater, solar distillation	
	Seminar:	
	Seminar topic should be related to the subject of fourth semester. Each	
4	student shall submit a report of at least 10 pages and deliver a seminar	
	(Presentation time - 10 minutes) (Any one topic)	
	Seminar topics may be from areas:	10
	i) Geology	10
	ii) Soil Mechanics	
	iii) Transportation Engineering	
	iv) Surveying and Advance Surveying	
	v) Environmental Science.	

Activity No.		Content	Hours
	vi)	Building Construction	
	vii)	Materials for construction	
	Mini	Project / Activities: (any one)	
5	i)	Mix design of concrete.	
	ii)	Preparing two dimensional submissions drawing of residential	
		building using CAD.	
	iii)	Soil Investigation at a site to find out the Bearing capacity	
	iv)	A week program on Construction site and prepare a detail	
		report	
	v)	Student shall collect the information by visiting Electrical /	12
		Electronics Engineering dept. about the material required for	
		wiring and switches - lamps, fans, boards their materials and	
		capacities, systems of wiring and material used, control switches,	
		fuse, etc.	
	vi)	Student shall collect the information by visiting Mechanical	
		Engineering department and study the mechanical devices like	
		pumps	
		Total	48

List of assignments to be done by each student as term work (Group of 5-6 students shall be prepared and each group shall be given different activity.

1. Field Visit:

Industrial visit to be arranged for class / batch. Students are expected to observe and collect data. Finally prepare a visit report. Report of three industrial visits,

2. Expert Lectures:

Expert lecture to be arranged at institute for the class. Student should attend and prepare the keynote of it as a part of term work. Report of two expert Lecture

3. **Data Collection**:

Students are expected to collect data from various sources under the guidance of faculty member and submit the report for the term work. Data collection report on two topics.

4. **Seminar**:

Each student should select the topic of his own interest from the list and prepare and present the seminar on it and submit the hard copy as a term work.

5. Mini Project:

Form a group of 4 to 5 students. Each group shall select a topic from the given list. Submit a report of 8-10 pages with sketches, photographs, diagrams, statements etc. as a part of term work.

Learning Resources:

Reference Book, Journal, Exhibitions, Seminar Papers.

Sr. No.	Title
1.	Fourth semester subjects reference books
2.	Journals and magazines – IEEE Journals, IT technologies.
3.	Local news papers and events
4.	Apprenticeship Training Scheme: Compiled By – BOAT (Western Region), Mumbai, Available on MSBTE Web Site.

Web sites: On Google search refer various sites on

- 1. How to write a report
- 2. How to prepare seminar
- 3. Effective Listening.

Course Name: All Branches of Diploma in Engineering & Technology

Course Code: AE/CE/CH/CM/CO/CR/CS/CW/DE/EE/EP/IF/EJ/EN/ET/EV/EX/IC/IE/IS/

ME/MU/PG/PT/PS/CD/CV/ED/EI/FE/IU/MH/MI/DC/TC/TX/FG

Industrial Training (Optional) after 4th semester examination.

Note:- Examination in Professional Practices of 5th Semester.

INDUSTRIAL TRAINING (OPTIONAL)

Rational:-

There was a common suggestion from the industry as well as other stakeholders that curriculum of Engineering and Technology courses should have Industrial training as part of the curriculum. When this issue of industrial training was discussed it was found that it will be difficult to make industrial training compulsory for all students of all courses as it will be difficult to find placement for all the students. It is therefore now proposed that this training can be included in the curriculum as optional training for student who is willing to undertake such training on their own. The institutes will help them in getting placement or also providing them requisite documents which the student may need to get the placement.

Details: Student can undergo training in related industries as guided by subject teachers / HOD.

- The training will be for four weeks duration in the summer vacation after the fourth semester examination is over.
- The student undergoing such training will have to submit a report of the training duly
 certified by the competent authority from the industry clearly indicating the achievements of
 the student during training. This submission is to be made after joining the institute for Fifth
 semester.
- The student completing this training will have to deliver a seminar on the training activities based on the report in the subject Professional Practices at Fifth Semester.
- The student undergoing this training will be exempted from attending activities under Professional Practices at Fifth semester except the seminar.
- The students who will not undergo such training will have to attend Professional Practices
 Classes/activities of fifth semester and will have to complete the tasks given during the
 semester under this head.
- There work will be evaluated on their submissions as per requirement and will be given marks out of 50. Or student may have to give seminar on training in Industry he attended.
- Institute shall encourage and guide students for Industry training.
- Evaluation:- Report of Training attended and delivery of seminar and actual experience in Industry will be evaluated in fifth semester under Profession Practices-III and marks will be given accordingly out of 50.